Dr. Leong Lee

CSCI 4000 Assignment 1

Total estimated time for this assignment: **9 hours** (if you are a good programmer)

The main programming language for this assignment should be **PHP** (mixed with HTML and CSS). If you do not use **PHP**, you will get **0 points**.

When you see "Richard Ricardo" in the example screen captures, change it to **your name**. When you see "Richard" in the example screen captures, change it to **your first name**. If you do not put **your name** / **your first name** in the above mentioned fields, you will get **0 points** for the question(s).

No two students should submit webpages with exactly the same code, content, layout, or color combination. If found, **both** students will get **0 points**.

Please change the provided example's layout and color combination (color scheme). If you use (copy) ANY of the provide example's color combination, 10 points will be deducted (-10 points).

Create a folder on your hard disk, name the folder **lastname_firstname_assignment1**. Save all the files from this assignment in this folder.

Create the following subfolders (in the folder lastname_firstname_assignment1): q1, q2, q3. As a result, you should have the following folder (directory) structure for this assignment:

- lastname firstname assignment1\q1\
- lastname firstname assignment1\q2\
- lastname firstname assignment1\q3\

Use XAMPP web server solution stack package to help debugging PHP code. It will make your debugging process easier. All php files must not produce any error, or any warning (-2 points for each error, each warning). Your program must run. A program that does not run will get at most 50% of the possible points. All files must begin with a comment that identifies the author, the course code, and the program date (-2 points each question if found missing). All html, css and php files must be clearly documented (commented). Points will be taken off (-2 points each question) for insufficient comments (<! -- -->, /* */, //).

- When you view page source in a web browser, <!DOCTYPE html> must be at the top of every page. In other words, all pages must be written in HTML5. (-20 points if not)
 - You can put php code before <!DOCTYPE html>.
 - You cannot put html code before <! DOCTYPE html>.
- Before adding PHP code, all html files must pass html validation at http://validator.w3.org/ without any error (and with only 1 warning).
- After adding PHP code, the generated html code (Firefox web browser > right-click > view page source) must also pass html validation at http://validator.w3.org/ without any error (and with only 1 warning).
- All css files must pass css validation at http://jigsaw.w3.org/css-validator/ without any error. (-2 points for each error/warning, only 1 warning is allowed for html validator)

Estimated time: 3 hours

Question 1 – PHP Chapter 2 (33 points)

- Save the files in subfolder "lastname firstname assignment1\q1\". (1 point)
- Create a web page to capture information about your favorite soccer team.
- The initial page should look like the one shown below. (3 points)
- Allow the user to enter the information to the five textboxes. (5 points)
- Create your pages using "<your name>'s Favorite Soccer Team Page" as the page titles (<title> tag). (2 points)
- Save the first page as **index.htm** (2 points). Use a HTML form to capture user input. Submit the form to a second file **index process.php** using the **GET Method**. (5 points)
- The second page **index_process.php** will then be **updated** as shown. It contains a link to go back to the first page. (10 points)
- Create a css file named **style.css** to format all pages by creating your own layout (no two students should have the same layout). You can use **the same (or similar) css file(s)** to format all questions. (5 points)



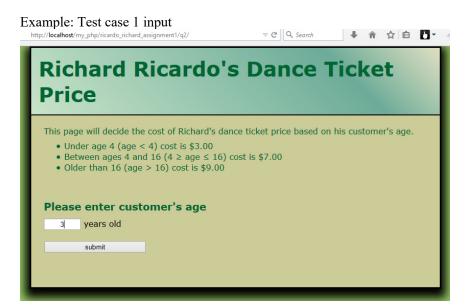
Example: Test case 1 output

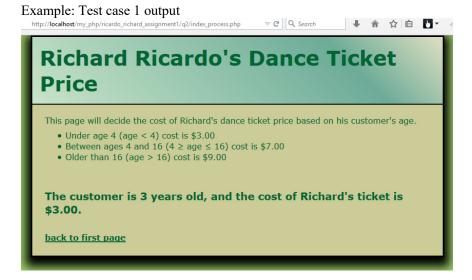


Estimated time: 3 hours

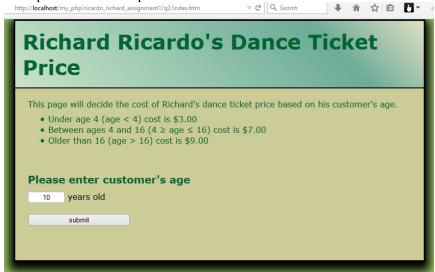
Question 2 – PHP Chapter 2 & 8 (33 points)

- Save the files in subfolder "lastname_firstname_assignment1\q2\". (1 point)
- Create web page(s) that displays the cost of a dance ticket as shown. (4 points)
- The use should enter the customer's **age**. (2 points)
- The output should be a message telling the user what the customer's dance ticket will cost, based on the following criteria: (12 points for logic)
 - o Under age 4 (age < 4), cost is \$3
 - o Between ages 4 and 16, cost is \$7
 - \circ Older than 16 (age > 16), cost is \$9
- Create your pages using "**<your name>**'s Dance Ticket Price" as the page titles (**<title>** tag). (4 points)
- Save the first page as **index.htm**. Use an HTML form to capture user input. Submit the form to a second file **index process.php** using the **POST method**. (5 points)
- The second page **index_process.php** will then be **updated** as shown. It contains a link to go back to the first page. (5 points)
- Create a css file named **style.css** to format all pages by creating your own layout (no two students should have the same layout). You can use **the same (or similar) css file(s)** to format all questions. (5 points)

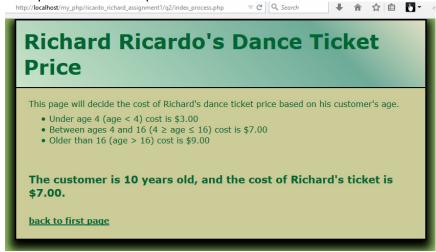




Example: Test case 2 input



Example: Test case 2 output



Question 3 – PHP Chapter 2 & 8 (34 points)

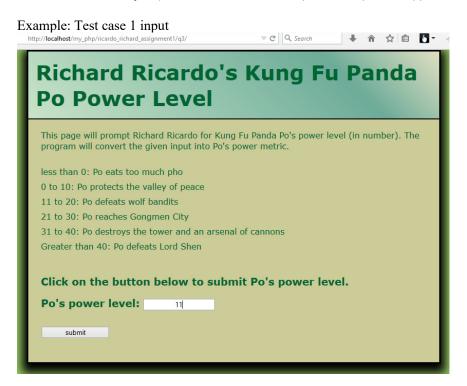
- Save the files in subfolder "lastname_firstname_assignment1\q3\". (1 point)
- Create a web page that displays the default information (example shown).
- The initial page and related outputs should look like the examples shown below. It contains a link to go back to the first page. (4 points)
- Create your pages using "<your name>'s Kung Fu Panda Po Power Level" as the page titles (<title> tag).
 (4 points)

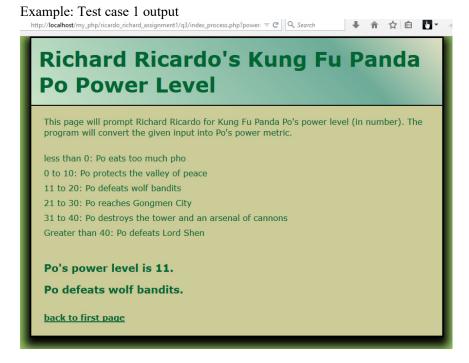
Estimated time: 3 hours

- Allow the user to enter a number representing Kung Fu Panda Po's power level (2 points).
- The power level conversions are as follows: (12 points for logic)
 - o less than 0: Po eats too much pho
 - o 0 to 10: Po protects the valley of peace
 - o 11 to 20: Po defeats wolf bandits
 - o 21 to 30: Po reaches Gongmen City
 - o 31 to 40: Po destroys the tower and an arsenal of cannons
 - o Greater than 40: Po defeats Lord Shen


• Save the first page as **index.htm**. Use a HTML form to capture user input. Submit the form to a second file **index process.php** using the **POST method**. (5 points)

- The second page index_process.php will then be updated as shown. It contains a link to go back to the first page. (5 points)
- Create a css file named **style.css** to format all pages by creating your own layout (no two students should have the same layout). You can use **the same (or similar) css file(s)** to format all questions. (5 points)

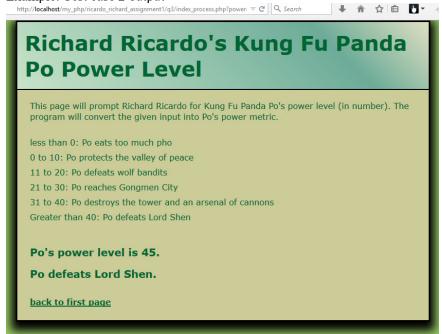




Example: Test case 2 input







Important:

1. If you do not put **<your name>** / **<your first name>** in the above mentioned fields (as shown in the examples), you will get **0 points** for the question(s).

2. **No two students** should submit webpages with exactly the same code, content, layout, or color combination. If found, both students will get **0 points**.

- 3. When you view page source in a web browser, <!DOCTYPE html> must be at the top of every page. In other words, all pages must be written in HTML5. (-20 points if not)
 - You can put php code before <! DOCTYPE html>.
 - You cannot put html code before <! DOCTYPE html>.
- 4. Before adding PHP code, all html files must pass html validation at http://validator.w3.org/ without any error (and with only 1 warning).
- 5. After adding PHP code, the generated html code (Firefox web browser > right-click > view page source) must also pass html validation at http://validator.w3.org/ without any error (and with only 1 warning).
- 6. All css files must pass css validation at http://jigsaw.w3.org/css-validator/ without any error/warning.
- 7. If your files do not pass the html and css validations, **2 points will be deducted** for **each html or css error/warning** found (1 warning allowed for html validator).
- 8. Document (comment) your HTML files (<!-- -->), CSS files (/* */), and PHP files (/* */ OR //). Points will be taken off for insufficient comments (<!-- -->, /* */, //).

Submission instructions:

- You need to test all document(s).
- Do screen capture(s) of the **input** and the related **output(s)**. Use any graphic editing software (e.g. Microsoft Paint, Adobe Fireworks, GIMP, or Microsoft Expression Design etc) to cut out the browser output (from the screen capture), paste them into a word document.
- Provide 2 different test cases for each question. In other words, for each question, you may need to have 2 input screen captures and 2 related output screen captures.
- Do screen capture(s) of html validation results (index.htm files only) and css validation results (style.css file only), cut and paste them into the word document. If you use the same style.css file, you only need to do screen capture of one style.css file.
- Save the word document as a pdf file.

You need to submit the following:

- 1. A pdf file containing the screen capture(s) of the web browser input and output pages, and the screen capture(s) of all html validation results (from http://validator.w3.org/) and css validation results (from http://jigsaw.w3.org/css-validator/), name the file lastname firstname assignment1.pdf.
- 2. All html file(s), php file(s), css file(s), and other related files (e.g. image files). Zip your file folder (lastname_firstname_assignment1) into a single zip file (or rar file) lastname_firstname_assignment1.zip. In the above example, the zip file should contain the following files and subfolders. If there is any image, there should be a \images\ subfolder.
 - lastname firstname assignment1\q1\index.htm
 - lastname firstname assignment1\q1\index process.php
 - lastname firstname assignment1\q1\style.css // you may put style.css in a subfolder
 - lastname firstname assignment1\q2\index.htm
 - lastname firstname assignment1\q2\index process.php
 - lastname firstname assignment1\q2\style.css
 - lastname firstname assignment1\q3\index.htm
 - lastname firstname assignment1\q3\index process.php
 - lastname firstname assignment1\q3\style.css

Please submit the above mentioned **two files** (.pdf and .zip) to D2L digital dropbox.

Grading guidelines (programming questions):

Your programs will be judged on several criteria, which are shown below.

• Correctness (50%): Does the program compile (run) correctly? Does the program do what it's supposed to do?

- Design (20%): Are operations broken down in a reasonable way (e.g. classes and methods)?
- Style (10%): Is the program **indented** properly? Do variables have **meaningful names**?
- Robustness (10%): Does the program handle erroneous or unexpected input gracefully?
- Documentation (10%): Do all program files begin with a **comment** that identifies the author, the course code, and the program date? Are all the classes, methods and data fields clearly **documented** (**commented**)? Are unclear parts of code **documented** (**commented**)? (Some items mentioned may not apply to some languages)

A program that does not compile (run) will get at most 50% of the possible points.